

GOVERNMENT OF KARNATAKA

DEPARTMENT OF HEALTH & FAMILY WELFARE

COVID-19

MEDIA BULLETIN

DATE: 13-06-2023

The first case of Corona Virus infection, which has caused a pandemic resulting in catastrophic health implications and human miseries throughout the globe, was detected in state on 08.03.2020. It was a case of international traveler returning to Bengaluru Urban.

A robust surveillance system with elaborate contingency plan is in place for limiting the spread of the disease.

In the fight against COVID-19 pandemic an effective intervention in the form of COVID vaccination has been implemented in Karnataka since January 16th 2021 as per Government of India operational guidelines.

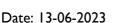
The state is addressing the ongoing challenge of COVID 19 through the 5 pillars of Management i.e., "Test- Track- Treat- Vaccinate and Adherence to COVID Appropriate Behaviour".

1	Today's Discharges	16
2	Total Discharges	4048149
3	Today's Tests Conducted	4146
4	Total Tests Conducted	70975391
5	Today's Positives	3
6	Total Active Cases	35
7	Deaths Reported Today	0
8	Total Covid Deaths	40314
9	Total Positive Cases	4088540
10	Positivity Rate for the day	0.07%
11	Weekly Total Positivity Rate [#]	0.25%
12	Case Fatality Rate (CFR) for the day	0.00
13	Weekly Case Fatality Rate#	0.00


From 07-06-2023 to 13-06-2023

		СИМИ	LATIVE					
SI. No	Intl Airport	No of Intl flights	No of passengers	Passenger tested	Result Recived	Positive Reports	Positive (June -2023)	Positive since 2020
1	Bengaluru	31	6352	122	160	0	4	3678
2	Managaluru	5	736	17	0	0	0	678

	Particulars	Cumulative
Α	Total Passengers screened at Air ports	3038058
В	Total Passengers tested at Airports	89619









COVID-19 Vaccination coverage report as on 13.06.2023 (3:30 PM) Source: CoWIN Portal district wise report							
	Day 878 (till 3:30 PM)	Cumulative (16.01.2021 to 13.06.2023)					
Achievement of HCW 1st dose	0	766654					
Achievement of HCW 2nd dose	0	767122					
Achievement of HCW Precaution Dose	0	545263					
Achievement of FLW 1st dose	0	946409					
Achievement of FLW 2nd dose	0	949625					
Achievement of FLW Precaution Dose	0	610753					
Achievement of 12-14 years 1st dose	0	2325349					
Achievement of 12-14 years 2nd dose	1	2150935					
Achievement of 15-17 years 1st dose	0	2816441					
Achievement of 15-17 years 2nd dose	0	2719861					
Achievement of 18-44 years 1st dose	0	29396873					
Achievement of 18-44 years 2nd dose	0	29576448					
Achievement of 44-59yrs 1st dose	0	11601263					
Achievement of 44-59yrs 2nd dose	0	11776649					
Achievement of above 60 years 1st dose	0	7321574					
Achievement of above 60 years 2nd dose	0	7450867					
Achievement of 18+ years Precaution Dose	0	6717037					
Achievement of 60+ years Precaution Dose	0	3711345					
Achievement of > 45 years 1st dose	0	18922837					
Achievement of > 45 years 2nd dose	0	19227516					
Total 1st dose administered	0	55174563					
Total 2nd dose administered	1	55391507					
Total Precaution Doses administered	0	11584398					
Total Achievement	1	122150468					
Severe AEFIs	0	2					
Serious AEFIs	0	23					

LABORATORY DATA

7	Test done details -12-06-2023							
Date	Rapid Antigen Detection Test	RT PCR & Other methods	To					
Today	3067	1079						

Bate	Detection Test	methods	Total Test
Today	3067	1079	4146
Cumulative Total (For 2023 till today)	520504	724339	1244843
Cumulative Total (For 2022)	3165442	9977684	13143126
Cumulative Total (For year 2021)	6954678	35436679	42391357
Cumulative Total (for year 2020)	3726803	10469262	14196065
Cumulative Total (Tilldate)	14367427	56607964	70975391

	Genome Sequencing COVID -19 Variants identified till date.										
SI. No.		March 2021- Dec- 2021		Jan-2022- Dec-2022		Jan-Apr-2023		May-23		Grand Total	
	VoC/VoI	VOC reported	% contribution	VOC reported	% contribution	VOC reported	% contribution	VOC reported	% contribution	VOC reported	% contribution
1	Alpha	156	3.50%	-	-			-		156	0.76%
2	Beta	8	0.20%	-	-			-		8	0.03%
3	Delta & its Sublineages	4027	90.70%	599	4.02%					4626	22.82%
4	Others (ETA/kappa/ pango)	184	4.10%	961	6.45%	147	20.60%	15	6.43%	1307	6.44%
5	Omicron of Which	66	1.50%	13319	89.50%	564	79.32%	218	93.56%	14167	69.91%
5a	BA 1.1.529	62	93.90.%	1809	13.58%	2	0.35%			1873	13.22%
5b	BA1	4	6.10%	132	0.99%	0	0.00%			136	0.95%
5с	BA2			9904	74.53%	16	2.83%			9922	70.03%
5d	BA3	-	-	19	0.14%	2	0.35%	2	0.91%	21	0.14%
5e	BA4		•	102	0.76%	0	0.00%			102	0.71%
5F	BA5		-	1132	8.49%		0.00%			1132	7.99%
	(i) XBB			221	1.65%	544	96.45%	216	99.08%	981	6.92%
	Total	4441		14879		711		233		20264	

^{*}Data received from SSU.









Programmatic Updates

Mental Health Counselling Data (held on 12.06.2023)

No of patients counselled	Cumulative No of patients counselled
0	2808460

1	Karnataka has operationalised State Control Room & District Control Room for real time monitoring, address COWIN portal issues, AEFI queries and media scanning.
02	"Corona Watch" Mobile AP-P- can be downloaded from https://covid19.karnataka.gov. inIn this app you can see
	the spots visited by Positive Patients up to 14 days Prior to testing Positive. Also, it shows the nearest First
	Respondent Hospitals and Helpline numbers.
03	During the COVID-19 lockdown period, for assisting public on fever, cold, cough & respiratory
	Problems a unique helpline Number 14410 called "Apthamitra" has been started by Government of
	Karnataka. 210 lines have been reserved for receiving calls of COVID-19.
04	To know the Result of the Covid test using SRF ID, please followthe link-
	https://www.covidwar.karnataka.gov.in/service1

Appeal to Public: Any individual who has been in personal contact with COVID-19 infected person must remain in Home Isolation irrespective of having any symptoms or not. Also, should self-notify if symptomatic to nearest Government Hospital or free call "Aptamitra" Helpline 14410. Follow COVID appropriate behavior such as maintain personal hygiene, wear mask covering both nose and mouth, use tissue paper/handkerchief while coughing or sneezing, frequently wash hands with soap and water or use hand sanitizer, maintain social distance and avoid attending mass social gatherings etc.,

Help us to Help you←--------->Stay Home, Be Safe
Let us fight COVID-19 together

All the Guidelines and Advisories are available at State Health and Family Welfare Department Website:

https://karunadu.karnataka.gov.in/hfw/kannada/Pages/covid-19.aspx

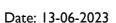
Govt. of Karnataka Official COVID-19 Information Website:

http://covid19.karnataka.gov.in

Date: 13-06-2023

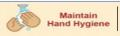
COVID-19 Vaccination Program Information:

District wise COVID-19 vaccination coverage Cumulative till 13.06.2023, 3:30 PM (Source: District wise coverage in CoWIN Portal) Achievement of 12-14 Achievement of 15-17 ment Health Care Worker Achievement Front Line Worker **Total Achievement** District Achievement of 45+ years of 18+ years of 60+ years Precaution Total Doses SLNo 1st Dose 2nd Dose ecaution Dose **BRMP** Belagavi Mysore Bellary Tumkur Kalaburgi Vijavapura Dakshina Kannada Dharwad Hassan Bagalkot Mandya Bangalore Urban Chitradurga Shimoga Bidar Davanagere Kolar Haveri Koppa Uttar Kannada Udupi Chikkaballapur Yadgir Bangalore Rura Ramanagara Chikamagalur Gadad Chamarajanaga Kodagu Total







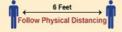




	Districtwise Abstract of COVID-19								
SI. No	District Name	Today's Positives	Total Positives	Today's Discharges	Total Discharges	Total Active Cases	Today's Reported Covid Deaths	Total Covid Deaths	Death due to Non- Covid reasons
1	Bagalakote	0	41322	0	40953	0	0	369	0
2	Ballari	0	117806	0	116011	0	0	1793	2
3	Belagavi	0	101946	0	100938	0	0	1006	2
4	Bengaluru Rural	1	80824	1	79909	1	0	914	0
5	Bengaluru urban	0	1886820	11	1869807	12	0	17000	1
6	Bidar	0	30117	0	29693	0	0	420	4
7	Chamarajanagara	0	44473	0	43934	0	0	528	11
8	Chikkaballapura	0	56263	0	55799	1	0	462	1
9	Chikkamagaluru	0	58293	0	57886	0	0	407	0
10	Chitradurga	0	46719	0	46477	0	0	242	0
11	Dakshina Kannada	0	137325	0	135460	0	0	1855	10
12	Davanagere	0	58510	0	57881	0	0	629	0
13	Dharwada	0	86537	1	85116	0	0	1414	7
14	Gadag	0	30727	0	30388	0	0	339	0
15	Hassana	0	146021	0	144709	1	0	1309	2
16	Haveri	0	27304	0	26628	0	0	676	0
17	Kalaburagi	0	78023	0	77126	1	0	896	0
18	Kodagu	0	50942	0	50584	3	0	354	1
19	Kolara	0	64392	0	63725	0	0	667	0
20	Koppala	0	41621	0	41076	0	0	545	0
21	Mandya	0	102535	0	101821	2	0	712	0
22	Mysuru	1	234534	0	231955	3	0	2576	0
23	Raichuru	0	46496	1	46125	1	0	370	0
24	Ramanagara	0	31352	0	31003	0	0	349	0
25	Shivamogga	1	86306	2	85145	10	0	1150	1
26	Tumakuru	0	160992	0	159767	0	0	1225	0
27	Udupi	0	96512	0	95962	0	0	550	0
28	Uttara Kannada	0	72330	0	71510	0	0	820	0
26	Vijayanagar	0	149	0	149	0	0	0	0
30	Vijayapura	0	41285	0	40762	0	0	523	0
31	Yadagiri	0	30028	0	29817	0	0	211	0
32	Others*	0	36	0	33	0	0	3	0
	Total	3	4088540	16	4048149	35	0	40314	42

Date: 13-06-2023









Annexure – I

	Today's Discharges						
Sl.No	District Name	Total	Patient Number*				
1	Bagalakote	0	0				
2	Ballari	0	0				
3	Belagavi	0	0				
4	Bengaluru Rural	1	4145206				
5	Bengaluru Urban	11	4145245 4145246 4145250 4145251 4145255 4145260 4145263 4145253 4145254 4145262 4145275				
6	Bidar	0	0				
7	Chamarajanagara	0	0				
8	Chikkaballapura	0	0				
9	Chikkamagaluru	0	0				
10	Chitradurga	0	0				
11	DakshinaKannada	0	0				
12	Davanagere	0	0				
13	Dharwada	1	4145287				
14	Gadag	0	0				
15	Hassana	0	0				
16	Haveri	0	0				
17	Kalaburagi	0	0				
18	Kodagu	0	0				
19	Kolara	0	0				
20	Koppala	0	0				
21	Mandya	0	0				
22	Mysuru	0	0				
23	Raichuru	1	4145242				
24	Ramanagara	0	0				
25	Shivamogga	2	4145256 4145257				
26	Tumakuru	0	0				
27	Udupi	0	0				
28	Uttara Kannada	0	0				
29	Vijayanagar	0	0				
30	Vijayapura	0	0				
31	Yadagiri	0	0				
	Total	16					

^{*} Patient numbers are State P Code

Annexure – 2

Date: 13-06-2023

No COVID-19 Death reported today.





